

Certificate of Analysis

M3N2 Glycan

Cat. #: CN-M3N2-20U (2*10U) / CN-M3N2-10U

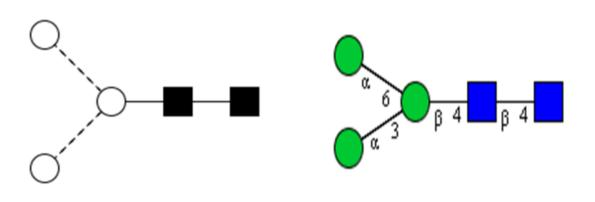
Batch: B41O-01

Size: 20 μg (2*10 μg) / 10 μg

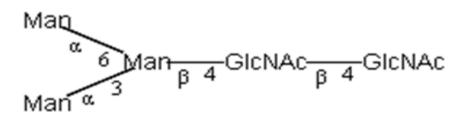
Alternative names

M3N2 N-linked oligosaccharide

Structure



Oxford Notation CFG Notation



Text Notation

Purity: 94.84% pure as assessed by Waters BEH Glycan chromatography of 2AB labeled glycan (see Fig 3). HPAE-PAD, MS and NMR included as supporting data.



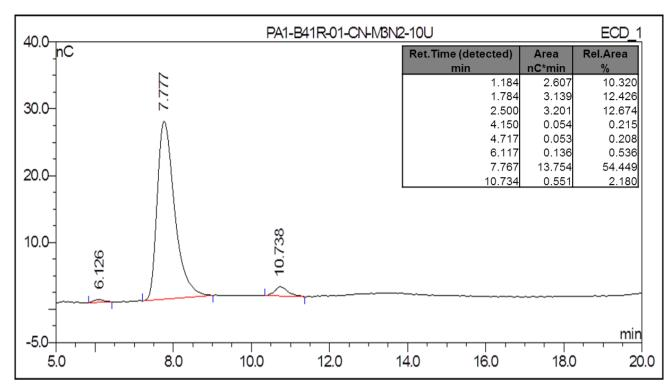


Figure 1: HPAE-PAD HPLC Profile of M3N2(CN-M3N2-10U, Batch B41O-01).

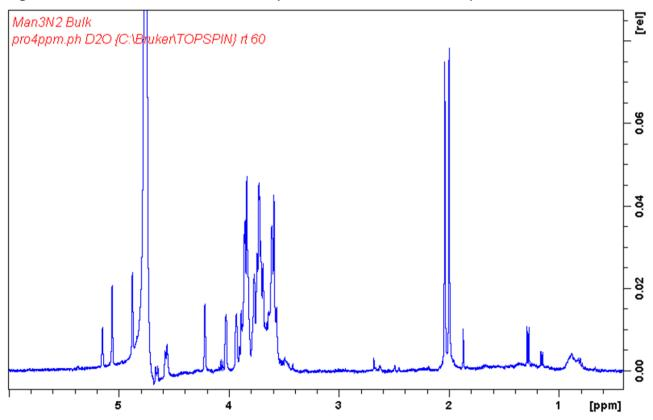


Figure 2: 500MHz ¹H-NMR of M3N2 glycan BULK (CN-M3N2-BULK, Batch B41M-09).



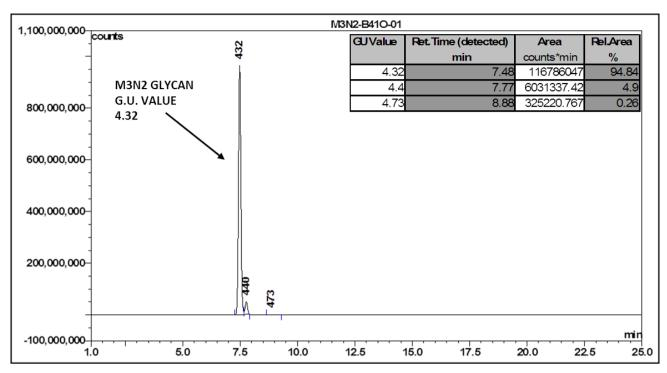


Figure 3: BEH Glycan column chromatogram of 2AB labelled M3N2 glycan (CN-M3N2-10U, Batch B41O-01).

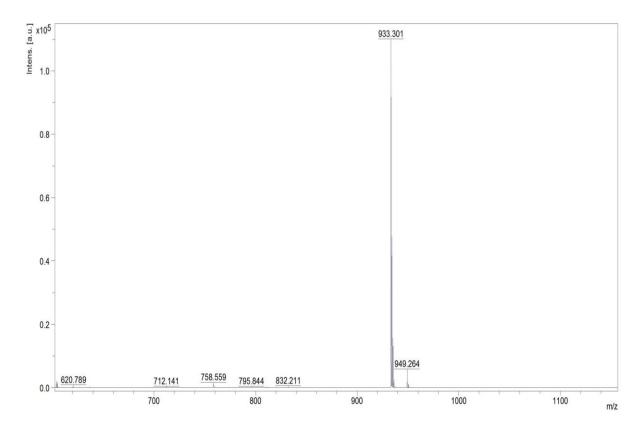


Figure 4: Positive ion mass spectrum of M3N2 glycan (CN-M3N2-10U, Batch B41O-01). Theoretical mass 933.31 Da [M+Na]⁺.