

Certificate of Analysis

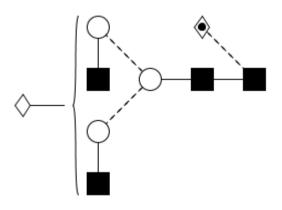
FA2G1 Glycan

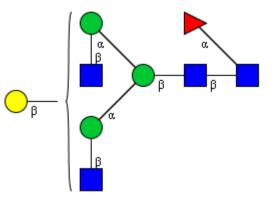
Cat. #: CN-FA2G1-20U (2*10U) / CN-FA2G1-10U

Batch: B419-03

Size: 20 µg (2*10µg) / 10µg

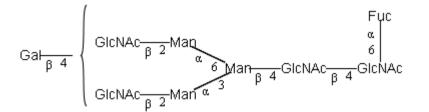
Structure





Oxford Notation

CFG Notation



Text Notation

Purity: 96.88% pure as assessed by Waters BEH Glycan chromatography of 2AB labeled glycan (see Fig 3). HPAE-PAD, MS and NMR included as supporting data.



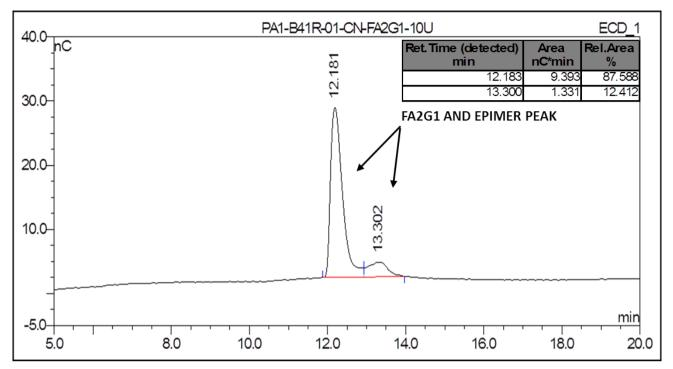


Figure 1: HPAE-PAD HPLC Profile of FA2G1 (CN-FA2G1-10U, Batch B419-03).

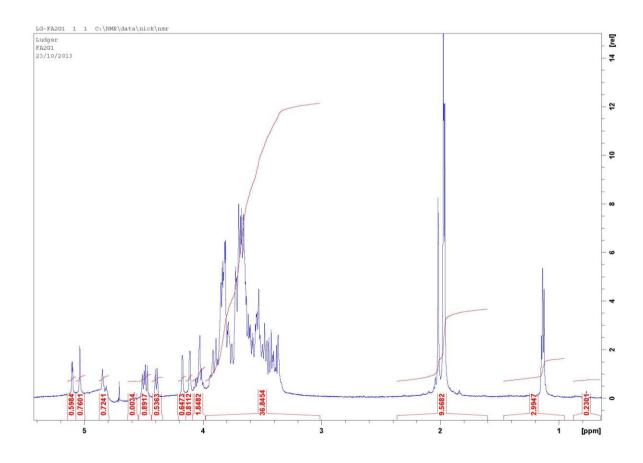


Figure 2: 500MHz ¹H-NMR of FA2G1 glycan BULK (CN-FA2G1-BULK, Batch B3B4-01).



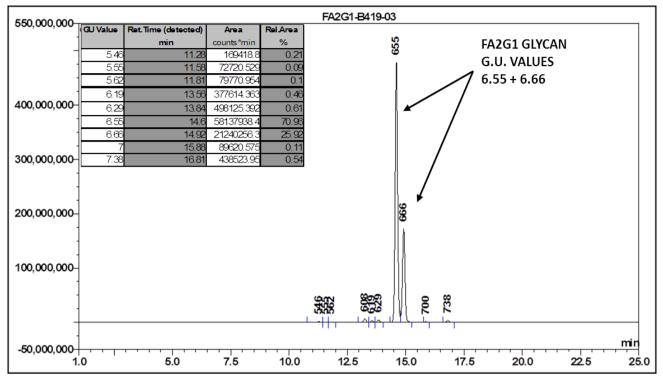


Figure 3: BEH Glycan column chromatogram of 2AB labelled FA2G1 glycan (CN-FA2G1-10U, Batch B419-03).

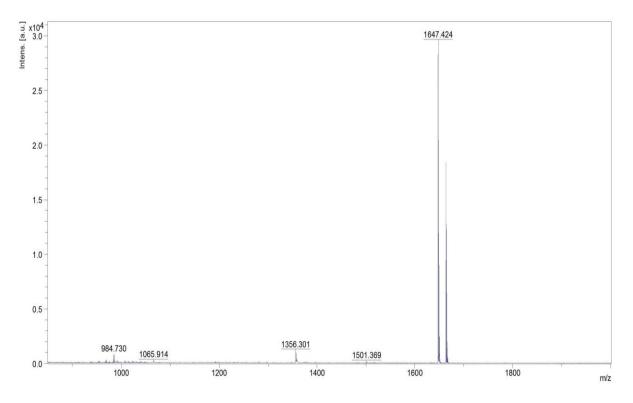


Figure 4: Positive ion mass spectrum of FA2G1 glycan (CN-FA2G1-10U, Batch B419-03). Theoretical mass 1647.6 Da [M+Na]⁺.